
Newsletter of the Astronomical Society of Northern New England



Skylights Editor:

Paul Kursewicz

Night Sky Network

Member of NASA's

Night Sky Network

Astronomical League

Member

ASNNE MISSION

ASNNE is an

educational

primary goals:

incorporated, non-

profit, scientific and

organization with three

1) To have fun sharing

our knowledge and

interest with others.

2) To provide basic

education in astronomy

and related sciences to

all who are interested.

science of Astronomy.

3) To promote the

NASA

What's Up In July

By Bernie Reim

The month of July is named after Julius Caesar and was once the fifth month of the year when March was the first month. July always marks the first full month of summer for us in the northern hemisphere and the nights remain quite short.

There are a few interesting highlights this month that will be worth looking for even with the short nights and potential heat and bugs that will try to diminish your experience of the celestial beauty of the night sky. However, no more epic celestial adventures that can lift you right off the surface of earth and put you in tune with the cosmic like the April 8 total solar eclipse and the May 10 fantastic display of the northern lights, visible all the way down to parts of Texas and Florida, are scheduled for this month.

Some events are perfectly accurately and mathematically predictable for over 100,000 years into the future, like all the different kinds of eclipses and some events are just more likely to occur at certain times, like northern lights when the sun is more active, like right now and into next year. Then there are even less predictable events like when a new comet might appear that will become visible to the naked eye. Then there are extremely short term unpredictable events like any given bright and colorful fireball streaking through the sky. That could happen at any time through the night, but is more likely during a good meteor shower like the Perseids, Geminids, or Leonids.

Then you have another class of events that are predictable within a certain time frame like about half a year. We are looking for one of those right now with great anticipation and this will be an once-in-a-lifetime opportunity for most of us. A star in Corona Borealis, or the Northern Crown, T Corona Borealis, nicknamed the "Blaze star" is expected to get over 1000 times brighter sometime between now and September. This is called a recurrent nova, and this is the brightest one in the entire sky and undergoes this extreme brightening about every 80 years.

Discovered in 1866 by John Birmingham, this star has also been recorded to brighten so spectacularly 4 times already, in 1217, 1787, 1866, and 1946. Now we are ready for the fifth time. The physics is fairly simple, but still fascinating because of the huge scale involved and the other potential outcomes of a similar explosion. There is an extremely dense and small white dwarf, about the size of the earth which is being orbiting by a red giant star many times larger than the sun about 50 million miles away from the white dwarf. The whole system is about 3,000 light years away in the constellation of Corona Borealis, now easily visible right next to Hercules and just south of the Big Dipper. It is a semicircular upside down crown of 7 stars. The Blaze star will appear just below the second star from the left of this crown.

A white dwarf by itself is already an expression of an interesting quantum mechanical phenomenon called electron degeneracy. About 95 % of all the stars in our galaxy including our own sun will turn into a white dwarf, so it is important to learn more about them. As the electrons in this very dense remainder of a star keep getting pushed to higher energy states, they generate an actual pressure that holds these stars together. Once this pressure can no longer balance self-attraction of the strong gravitational fields, a part or all of the white dwarf has to explode. A white dwarf

by itself with no red giant star close to it is very stable and can live for hundreds of billions of years, much older than the entire known universe, which is only 13.8 billion years. When it no longer emits any heat at all, it will turn into a black dwarf.

Some white dwarves could have crystallized diamond cores since they are basically carbon under extremely high pressure. A white dwarf has nearly the mass of the entire original star compressed into the volume of Earth, which is 333,000 times less massive than the sun and over a million times less volume than the sun. Their density is around 1 million kilograms per cubic meter. By comparison, a neutron star is another 11 orders of magnitude more dense than a white dwarf, an entire sun shrunk down to the size of a single city. A single teaspoon of neutron star material would weigh about a trillion kilograms or 10 million tons.

There is an accretion disk around the very dense white dwarf as it is continually pulling hydrogen gas from the much larger and less dense red giant very close to it. This continues to build up until a brief and intense flare of nuclear fusion occurs about every 80 years, making the star about 1,000 times brighter, from its current 10^{th} magnitude to the brightness of Polaris, which is 2.1 magnitude, making it only the 48^{th} brightest star in our sky. As soon as the extra hydrogen is gone, the pair quickly returns to their normal state. So you will only have a short window to see this for yourself without any binoculars or telescopes.

The much more extreme case of this basic process is called a type 1A supernova. In that case the extra hydrogen gas forming the accretion disk doesn't just flare up into a temporary nuclear explosion involving only a small part of the star, but now it is a runaway nuclear explosion so powerful that it permanently destroys the entire system.

"Continued on page 2"

Pg. 2

Inside This Issue

| Moon Data Observer's Challenge | Pg. 3-5 |
|--|-----------|
| July's Night Sky | Pg. 6 |
| Meteor Showers in 2024 Club Merchandise for Sale Club Membership Dues 2024 | Pg. 7 |
| July's Night Sky Notes | Pg. 8,9 |
| Moon & Sun Pictures & a Puzzle | Pg. 10-13 |
| The Blaze Star | Pg. 14 |
| ASNNE 2024 Public Star Parties | Pg. 15 |
| Club Info & Directions to ASNNE | Pg. 16 |
| ASNNE Club & Library Resources | Pg. 17 |
| Become a Member | Pg. 18 |

Club Contacts

Officers:

President: David Bianchi dadsnorlax@yahoo.com

Vice President: Bernie Reim bernard.reim@maine.edu

Secretary: Carl Gurtman cgurtman@maine.rr.com

Treasurer: Ian Durham idurham@anselm.edu

Board of Directors:

Gary Asperschlager gasperschlager@gmail.com

April Nicholls april.nicholls@gmail.com

Bernard Valliere

Star Party Co-ordinator:

Carl Gurtman cgurtman@maine.rr.com

Skylights Editor:

Paul Kursewicz pkursewicz@myfairpoint.net

Website Manager:

Paul Kursewicz pkursewicz@myfairpoint.net

NASA Night Sky Network Co-ordinator:

Joan Chamberlin starladyjoan@yahoo.com

JPL Solar System Ambassador:

Joan Chamberlin starladyjoan@yahoo.com

E-mail coordinator David Bianchi dadsnorlax@yahoo.com

What's Up "Continued from page 1"

An Indian-American astronomer named Chandrasekhar won the Nobel Prize in physics in 1983 for the discovering the exact limit when this happens, along with many other important discoveries about the structure and evolution of stars, neutron stars, and black holes. The limit is 1.44 solar masses. Once you know this and can accurately measure the brightness of such a powerful explosion, which becomes billions of times brighter than the original white dwarf and red giant, then you can figure out is distance.

Type 1A supernovae are cosmic yardsticks or standard candles which can be used to accurately determine distances out to billions of light years near the "edge" of the known universe. Since these Type 1A supernovae appeared dimmer than they should have once all the other factors were ruled out, two science teams independently discovered that the expansion of the whole universe was accelerating in 1998 and won the Nobel Prize in physics for this great discovery in 2011. The exact cause of this continuing acceleration is unknown. We have simply called it "dark energy". It is not just the vacuum energy of empty space, because that is about 100 orders of magnitude more powerful than the observed energy.

The planets have spread out now and 2 of them have returned to grace our evening skies, Mercury and Venus. Look for Venus very low in our western sky right after sunset in Cancer the Crab, just to the left of Gemini. It will slowly get higher in our evening sky as the faster moving Venus is catching up with Earth in our orbits.

Then look for Mercury about 10 degrees above and to the left of Venus towards Leo the Lion. Notice that a very thin waxing crescent moon will be directly above Mercury and Venus 20 minutes after sunset on July 7.

Saturn now rises at midnight in Aquarius. Through a telescope you will notice that its rings are getting very thin now, only tilted 2 degrees from edge-on. The rings will open up a little through the rest of this year, and then they will close up again to exactly edge-on in March of 2025. This last happened in 1996 and it happens every 29 years, since that it the time it takes for Saturn to orbit the sun once. I remember seeing Saturn without its rings in 1996 when it looked more like Jupiter.

Mars rises next around 2 am in Taurus the Bull. Notice that Mars will have almost the same brightness and orange color as Aldebaran, the brightest star in Taurus at 0.8 magnitude. Since Aldebaran marks the eye of Taurus in the Hyades star cluster which marks the face of Taurus, Taurus will appear to have two orange eyes for this whole month.

Then Jupiter is the next one to rise around 3:30 am also in Taurus just to the left of Aldebaran. About one hour before sunrise on Tuesday, July 30, a waning crescent moon with earthshine will be visible just above Mars and Jupiter and just below the Pleiades open star cluster. You can also spot Uranus just to the right of the Pleiades and just above Jupiter and Mars with a pair of binoculars or a small telescope. Taurus is a busy region of the sky this month.

The largest and brightest asteroid, Ceres, will be easily visible in a pair of binoculars in Sagittarius near the center of our Milky Way galaxy all month long at 7.3 magnitude.

We will finally get the first good meteor shower since May of this year on the last day of this month as the southern Delta Aquarid meteor shower peaks. You can expect 25 meteors per hour emanating from its radiant in Aquarius just below where Saturn is now located. Caused by Comet 96P/Machholz, this is only one of 8 meteor showers related to this comet which has an orbital period of 5.3 years. This shower will be active from the middle of July into the middle of August. Also start looking for early Perseid meteors emanating from Perseus the hero in the northeastern sky near Cassiopeia. They will peak on the 12th of August.

There are two comets visible right now in a small telescope. Comet C/2023 (Tsuchinshan-ATLAS) is traveling westward through Leo this month. It is only shining at 8th magnitude now, but it is on track to becoming easily visible to the naked eye in October when it reemerges from behind the sun. The other one is 9th magnitude 13P/ Olbers which is traveling through Lynx and Leo Minor.

July 1. The moon passes 4 degrees north of Mars this morning.

July 3. The moon passes 5 degrees north of Jupiter this morning.

July 4. Henrietta Swan Leavitt was born on this day in 1868. She was part of the famous "Harvard Computers" who developed the spectral classification system of stars. She went farther and also discovered the period-luminosity of Cepheid Variables which allows us to use these rare and special stars as cosmic yardsticks or standard candles similar to Type 1A supernovae. However, since Cepheid variables are not nearly as bright, they are only good to a few hundred million light years instead of billion of light years. This is also called Leavitt's Law.

July 5. Earth is at aphelion or farthest from the sun for the year at 94.5 million miles today. New moon is at 6:57 p.m. EDT.

July 7. The moon passes 3 degrees north of Mercury this evening.

July 11. Skylab, our first space station, reentered our atmosphere on this day in 1979.

July 13. First quarter moon is at 6:49 p.m. EDT. Jupiter passes 5 degrees north of Aldebaran this morning.

July 15. Mars passes less than one degree south of Uranus this morning.

July 18. On this day in 1980, India became only the 7^{th} nation to launch a satellite. India now has about 120 working satellites. China has about 550, Russia about 200, and we have over 4,000.

July 20. On this day in 1969 Armstrong and Aldrin became the first two humans to ever walk anywhere other than Earth. Only 10 more humans have ever walked on the moon since then up until December of 1972. Now we have the Artemis mission and are planning to go back to the moon on a permanent basis starting next year. Viking 1 landed on Mars on this day in 1976.

July 21. Full moon is at 6:17 a.m. This is also known as the Hay, Buck, or Thunder Moon.

July 27. Last quarter moon is at 10:52 p.m.

July 30. The southern Delta Aquarid meteor shower peaks.

 \star

Skylights

Moon Phases

July 5 New

July 13 First Quarter

> July 21 Full

July 27 Last Quarter

Moon Data

July 1 Mars 4^o south of Moon

July 2 Uranus 4^o south of Moon

July 3 Jupiter 5^o south of Moon

July 7 Mercury 3^o south of Moon

July 12 Moon at apogee

July 24 Moon at perigee

Saturn 0.4^o south of Moon

June 28 Neptune 0.6[°] south of Moon

Observer's Challenge* – July 2024

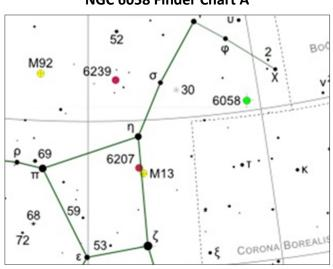
by Glenn Chaple

NGC 6058 - Planetary Nebula in Hercules (Magnitude 12.9; Size 24" X 21")

This month's Observer's Challenge takes us to the northwest corner of Hercules and the planetary nebula NGC 6058. It was discovered by William Herschel on the evening of March 18, 1787. He considered it to be very faint and small and therefore entered it in his <u>Catalogue of Nebulae and Clusters of Stars</u> as his 637th Class III (Very Faint Nebulae) find.

NGC 6058 is located at the 2000.0 coordinates RA $16^{h}04^{m}26.5^{s}$ and Dec +40°40'58.9". I found it by star-hopping a little less than 3 degrees southeast of the 4.6 magnitude star chi (χ) Herculis. Observing with a 10-inch f/5 reflector under magnitude 5 skies, I noted, "Located in neat Y-shaped asterism. Not seen with 39X. Visible as an out-of-focus star with 139X. Best view with 208X. No sign of color." I was unable to see the magnitude 13.6 central star.


Distances to planetary nebulae are often iffy at best. Recent Gaia data suggest that NGC 6058 is around 9000 light-years away.

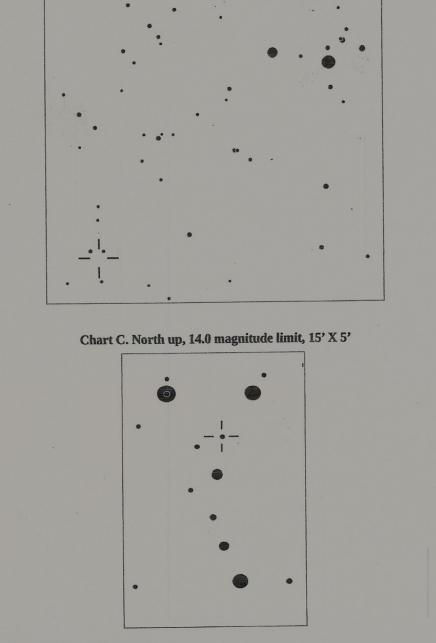


*The purpose of the Observer's Challenge is to encourage the pursuit of visual observing. It is open to anyone who is interested. If you'd like to contribute notes, drawings, or photographs, we'd be happy to include them in our monthly summary. Submit your observing notes, sketches, and/or images to Roger Ivester (rogerivester@me.com). To find out more about the Observer's Challenge, log on to rogerivester.com/category/observers-challenge-reports-complete.

NGC 6058 Finder Chart A

"Continued on page 4"





"Continued on page 5"

NGC 6058 Image

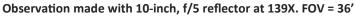
Mario Motta, MD (ATMoB)

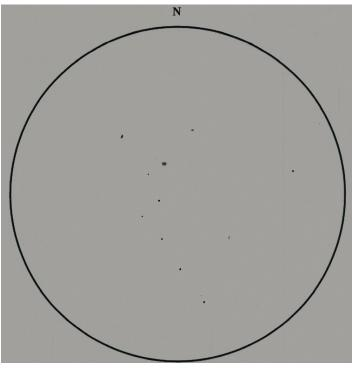
"Image taken with my 32 inch F6.5 relay telescope, 2.5 hours of imaging time total. NB filters of O3 and Ha used, very bright in O3 especially thus the intense blue color. I attempted some S2, but it was a very weak signal, and therefore not used. Combined and processed in Pixinsight. some interesting detail seen."



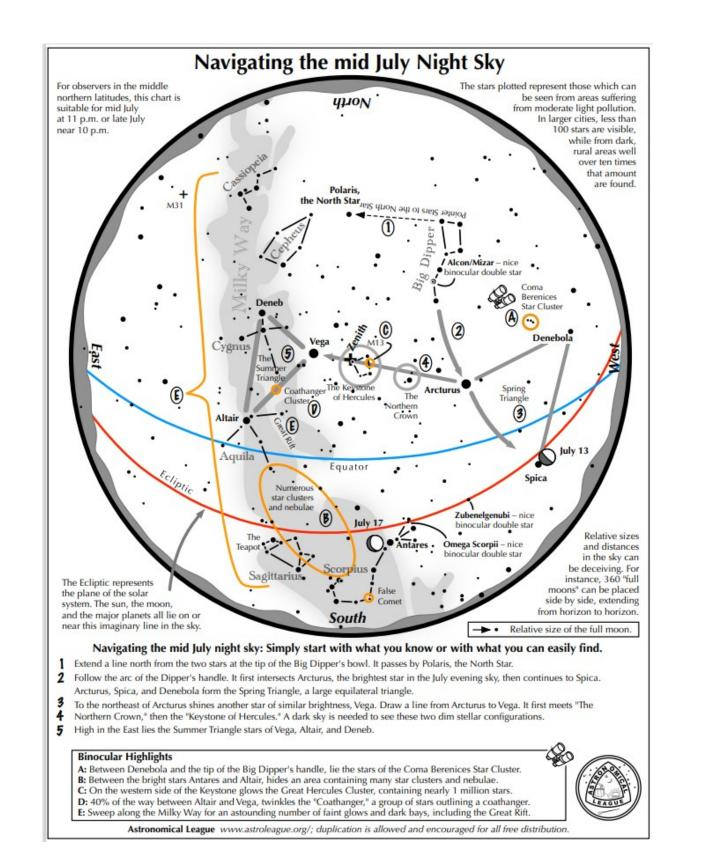
NGC 6058 Sketch

Glenn Chaple (ATMoB)





Skylights



www.astroleague.org

Principal Meteor Showers in 2024

January 4 Quadrantids

> April 22 Lyrids

May 6 Eta Aquarids

July 30 Delta Aquarids

> August 12 Perseids

October 9 Draconid

October 21 Orionids

November 9 Taurids

November 18 Leonids

November 26 Andromedids

December 14 Geminids

December 22 Ursids

Note: Dates are for maximum

MEMBERSHIP DUES

Membership fees are for the calendar year beginning in January and ending in December. Dues (see page 18 for prices) are payable to the treasurer during November for the upcoming year. New members who join during or after the month of July shall pay half the annual fee, for the balance of the year. Checks should be made payable to the Astronomical Society of Northern New England (A.S.N.N.E). If you would like to mail in your dues, use the form on page 18. Or you can use PayPal via <u>asnne.astronomy@gmail.com</u>

A Member who has not paid current dues by the January meeting will be dropped from membership, (essentially a two-month grace period.) Notice of this action shall be given to the Member by the Treasurer. Reinstatement shall be by payment of currently due dues.



Here are some suggestions:

Book reviews -- Items for sale -- New equipment --

Ramblings -- Star parties -- Observing -- Photos.

Our Club has Merchandise for Sale at: www.cafepress.com/asnne







All money raised goes to our operating fund. Any design can be put on any item.

Contact David Bianchi dadsnorlax@yahoo.com for further details.



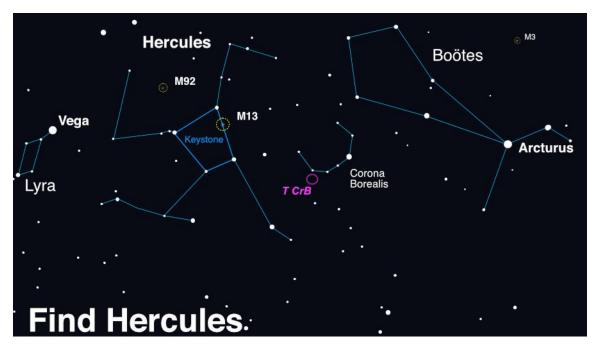
This article is distributed by NASA Night Sky Network

The Night Sky Network program supports astronomy clubs across the USA dedicated to astronomy outreach. Visit <u>nightsky.jpl.nasa.org</u> to find local clubs, events, and more!

July's Night Sky Notes: A Hero, a Crown, and Possibly a Nova!

By Vivian White

High in the summer sky, the constellation Hercules acts as a centerpiece for late-night stargazers. At the center of Hercules is the "Keystone," a near-perfect square shape between the bright stars Vega and Arcturus that is easy to recognize and can serve as a guidepost for some amazing sights. While not the brightest stars, the shape of the hero's torso, like a smaller Orion, is nearly directly overhead after sunset. Along the edge of this square, you can find a most magnificent jewel - the Great Globular Cluster of Hercules, also known as Messier 13.



Look up after sunset during summer months to find Hercules! Scan between Vega and Arcturus, near the distinct pattern of Corona Borealis. Once you find its stars, use binoculars or a telescope to hunt down the globular clusters M13 (and a smaller globular cluster M92). If you enjoy your views of these globular clusters, you're in luck - look for another great globular, M3, in the nearby constellation of Boötes. Image created with assistance from Stellarium: stellarium.org

"Continued on page 9"

Skylights

Globular clusters are a tight ball of very old stars, closer together than stars near us. These clusters orbit the center of our Milky Way like tight swarms of bees. One of the most famous short stories, *Nightfall* by Isaac Asimov, imagines a civilization living on a planet within one of these star clusters. They are surrounded by so many stars so near that it is always daytime except for once every millennium, when a special alignment (including a solar eclipse) occurs, plunging their planet into darkness momentarily. The sudden night reveals so many stars that it drives the inhabitants mad.

Back here on our home planet Earth, we are lucky enough to experience <u>skies full of stars</u>, a beautiful <u>Moon</u>, and regular <u>eclipses</u>. On a clear night this summer, take time to look up into the Keystone of Hercules and follow this sky chart to the Great Globular Cluster of Hercules. A pair of binoculars will show a faint, fuzzy patch, while a small telescope will resolve some of the stars in this globular cluster.



A red giant star and white dwarf orbit each other in this animation of a nova similar to T Coronae Borealis. The red giant is a large sphere in shades of red, orange, and white, with the side facing the white dwarf the lightest shades. The white dwarf is hidden in a bright glow of white and yellows, which represent an accretion disk around the star. A stream of material, shown as a diffuse cloud of red, flows from the red giant to the white dwarf. When the red giant moves behind the white dwarf, a nova explosion on the white dwarf ignites, creating a ball of ejected nova material shown in pale orange. After the fog of material clears, a small white spot remains, indicating that the white dwarf has survived the explosion. NASA/Goddard Space Flight Center.

Bonus! Between Hercules and the ice-cream-cone-shaped Boötes constellation, you'll find the small constellation Corona Borealis, shaped like the letter "C." Astronomers around the world are watching T Coronae Borealis, also known as the "Blaze Star" in this constellation closely because it is <u>predicted to go nova sometime this summer</u>. There are only 5 known nova stars in the whole galaxy. It is a rare observable event and you can take part in the fun! The Astronomical League has issued a <u>Special Observing Challenge</u> that anyone can participate in. Just make a sketch of the constellation now (you won't be able to see the nova) and then make another sketch once it goes nova.

Tune into our mid-month article on the <u>Night Sky Network</u> page, as we prepare for the Perseids! Keep looking up!

Point and Shoot Camera Astro-Imaging (no telescope) Canon PowerShot SX50 HS

Waxing Crescent Moon



Single Image—Hand Held—Slightly Cropped



Thought I would highlight the Moon & Sun in this month's images since my picture of the Waxing Crescent Moon was taken just 3 days after the Total Solar Eclipse. I took this image of the 16% illuminated Moon from South Padre Island, Texas around 9:30 pm. The orientation of the crescent reminded me (appropriately), of a Texas Longhorn. On this day the Moon had an age of 3.60 days old. This number shows how many days it had been since the last New Moon.

Sunrise at South Padre Island, Texas.

SPECS: JPEG, FL 182mm, ISO 800, f/5.6, 1/1250 sec, 4-12-24



Sunrise is usually defined when the limb of the sun is tangent with the horizon. In my image the sun is seen just peeking over the horizon. But this is not the actual sun. The actual sun is still below the horizon. What my picture is showing is an apparent image of the sun, due to the effects of atmospheric refraction (bending of light). Because of refraction, the sun may be seen for several minutes before it actually rises in the morning and after it sets in the evening.

When the bottom of the Sun's disk appears to touch the horizon, the Sun's true altitude is negative.

SPECS: JPEG, FL 466mm, ISO 320, f/5.6, 1/1250 sec, 4-12-24



The first rays of the sun that reach Earth's surface are called the "golden hour." The exact moment of sunrise differs for every location on Earth. Of course, the sun doesn't actually rise or set; it appears to do so due to Earth's rotation. I have a mathematical puzzle for you. Look at my date again as to when I took these images. I took them on 4-12-24. There is a mathematical pattern occurring with these numbers. The sequence is 4,12,24. So then, the next number in the sequence would be 40. What's the next number? The answer as well as an explanation is found on the following page.

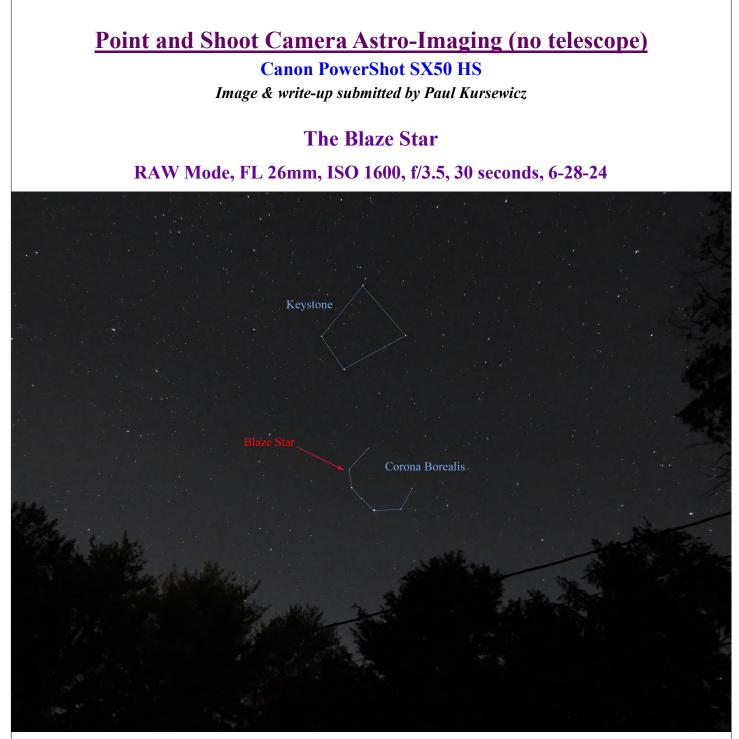
Here again, the actual Sun is still below the horizon.

SPECS: JPEG, FL 1800mm (digital zoom), ISO 200, f/6.5, 1/1250 sec, 4-12-24



The sequence 4,12,24,40. What number should come next?

(1) 1 x 4 = 4 (2) 2 x 6 = 12 (3) 3 x 8 = 24 (4) 4 x 10 = 40 (5) 5 x 12 = 60 [ANSWER]



I took this wide field picture from my yard facing West around 1:30 am. It represents a naked-eye view of the Blaze Star's location. At magnitude 10, T Coronae Borealis (nicknamed the Blaze Star) cannot be seen with the naked-eye. It's just to the left of Epsilon Coronae Borealis where my arrow head is pointing. The Blaze Star is a recurring Nova (reoccurring on average, every 80 years) in the constellation Corona Borealis. The "Keystone of Hercules" is seen just above the constellation. If indeed the Blaze Star does explode again it could rival the brightness of Polaris. Astronomers believe that the Nova could happen any time now until the end of 2026. Let's hope it occurs when the star is above the horizon and that the Moon is not in the sky. The naked-eye brightness of the Nova will probably only last about a week.

Skylights

ASNNE 2024 Public Star Parties

Submitted by Carl Gurtman

CONTACT:

Carl Gurtman, Secretary

cgurtman@maine.rr.com

207 363-4920

Astronomical Society of Northern New England

asnne.astronomy@gmail.com

PO Box 1338, Kennebunk, ME 04043

www.asnne.org

David Bianchi, Club President

FOR: THE COMMUNITY CALENDAR

PUBLIC STAR PARTIES - AN OPEN INVITATION!

The Astronomical Society of Northern New England (ASNNE) has set its schedule for Public Star Parties through August, 2024. ASNNE extends an invitation to the General Public to attend. ASNNE operates its own observatory, the Talmage Observatory at Starfield, on State Route 35, in West Kennebunk, Maine.

At Public Star Parties, held in as much as possible in the dark of the Moon, the General Public, as well as ASNNE Members, are most cordially invited to observe the heavens through our large Club telescopes, as well as Member telescopes. Stars, visible planets, and deep sky objects can all be viewed. Experienced ASNNE Members are on hand to guide the observing, explain what is being seen, and answer questions..

There is no fee.

The Talmage Observatory at Starfield opens at 7:30 pm for these events. Detailed driving instructions may be found at: http://asnne.org/where-to-find-us.php

The dates for the Public Star Parties are as follows:

| April 12 Rain date: April 1 | 3 |
|-----------------------------|---|
|-----------------------------|---|

- May 10 Rain date: May 11
- June 8th No rain date
- July 5 Rain date July 6
- August 9 Rain date August 10

ASNNE is a local association of amateur astronomers that meets monthly

at the New School, on Rte. 1, (York Street) in Kennebunk, Maine. Meeting are on the first Friday of each month; all those interested in astronomy are welcome; from stargazers and hobbyists, to serious observers, astrophotographers, and those interested in astronomical theory. The general public is also most cordially invited and welcome.

For more information about ASNNE, including directions and events, or to contact the Club, you may also visit us at www.ASNNE.org.

| | Club Meeting & Star Pa | rty Dates |
|----------------|---|---|
| Date | Subject | Location |
| <u>July 12</u> | ASNNE Club Meeting: >>>>>No Club Meeting on the 5th | The New School, Kennebunk, Me. |
| | Club Meeting (in house & on Zoom): 7:30-9:30PM Guest Speaker: This month Club Members are invited to show their pictures of the recent Total Solar Eclipse, as well as the recent occurrence of the Northern Lights. Bernie Reim - "What's UP" | |
| Last Month | Astro Shorts: (news, stories, jokes, reports, questions, photos, observations etc.) Last month we had our meeting at The New School. A Zoom meeting was conducted also. Our guest speaker was Dr Fabian Kislat. He is a Professor at UNH and in his presentation he talked about his work studying the polarization of X-rays relative to neutron stars and black holes. Bernie gave his "What's Up" article. | |
| <u>July 5</u> | Club/Public Star Party: Dependent on the weather. Rain date July 6th. | Talmage Observatory at Starfield West Kennebunk, Me. |

Directions to ASNNE event locations

Directions to The New School in Kennebunck [38 York Street (Rt1) Kennebunk, ME]

For directions to The New School you can use this link to the ASNNE NSN page and then click on "get directions" from the meeting location. Enter your starting location to generate a road map with complete directions. It works great. <u>http://nightsky.jpl.nasa.gov/club-view.cfm?Club_ID=137</u>

Directions to Talmage Observatory at Starfield [Alewive Road, Kennebunk, ME]

From North:

Get off turnpike at exit 32, (Biddeford) turn right on Rt 111. Go 5 miles and turn left on Rt 35. Go 2 miles on Rt 35 over Kennebunk River to very sharp 90 degree left turn. The entrance to the Starfield Observatory site is at the telephone pole at the beginning of the large field on the left. Look for the ASNNE sign on the pole.

From South:

Get off the turnpike at exit 25 in Kennebunk. After toll both turn right on Rt 35. Go up over the turnpike and immediately turn right on Rt 35. About 4 miles along you will crest a hill and see a large field on your right. Continue until you reach the end of the field. Turn right into the Starfield Observatory site at the last telephone pole along the field. Look for the ASNNE sign on the pole. If you come to a very sharp 90 degree right turn you have just passed the field.

Skylights

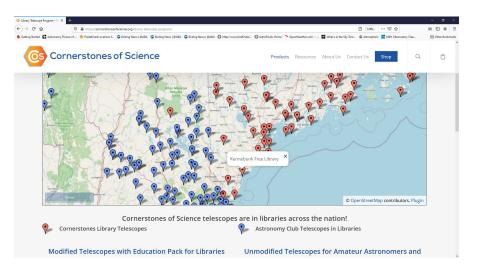


Our club has a library of astronomy books which are stored at The New School in Kennebunk, Maine (our monthly club meeting location). To request a book(s), contact one of the club officers. A listing of books is provided here: https://www.librarything.com/profile/asnne . After clicking on the link, a window will open. Click on "Your library" near the upper left corner (as shown by the arrow below). Then scroll down to the end of the page to go to the next page.

| $) \rightarrow ($ | C 🟠 🛛 🖉 🔒 https://www.librarythi | ng.com/catalog/asnne/yourlibrary | | | | | | | ⊠ ☆ | | II\ 🗉 🔹 |
|-------------------|---|-----------------------------------|-----------------------------------|----------------------------|-------------------|---------------------------|-----------------|-----------|--------------------------|--------------------------|---------------------|
| Getting St | started 🐚 Astronomy Picture of 🌞 Predefined Locations f | 📚 Birding News @ABA 🛛 📚 Birding | News @ABA 🛛 📚 Birding News @A | BA 🖨 http://www.birdfinder | AstroPixels: Home | > SpaceWeather.com | What's in the S | ky Toni 🔹 | Astrospheric 🛛 🔚 UNH Obs | ervatory Clea | 🛅 Other Bookm |
| ibrai | ryThing Home Groups Talk More | Zeitaeist | | | | | | | | Sign in / Search site | Join English He |
| Your libra | • • | D E 👪 🛞 Settings | | | | | | | | Search site | Search V |
| 50 of 12 | | C D L of Gr Settings | | next page | | | | | | Jear of this library | [1] 2 : |
| | 13 | | | next page | | | | | | | [4] 4 |
| ember: | 11 | | | | | | | | | | |
| | Title NightWatch: A calical Guide to Viewing the Universe | | | | | uthor erence Dickinson | Date 2006 | Tags | Rating | Entry date | |
| and and a | NightWatch: A cancal Guide to Viewing the Universe | | | | 1 | erence Dickinson | 2006 | | *** | 2018-01-09 | |
| 1000 | | | | | | | | | | | ≜ 274 □ 3 |
| COMET | Comet of the Century: From Halley to Hale-Bopp | | | | F | red Schaaf | 1996 | | | 2018-01-09 | 0 🖬 🕇 |
| INIURY | | | | | | | | | | | \$ 20 0 1 |
| Test State | | | | | | | | | | | ¥. |
| IN NUCL | Oasis in Space: Earth History from the Beginning | | | | F | reston Cloud | 1988 | | *** | 2018-01-09 | 💷 🖬 🕈 |
| 2 | | | | | | | | | | | 1 33 1 |
| | | | | | | | | | | | 91 |
| 10141-25% | Exploration of the Universe: 1993 Version | | | | c | ieorge O. Abell | 1993 | | | 2018-01-09 | 0 🖬 🕇 |
| - | | | | | | | | | | | 170 1 |

Would you like to borrow a telescope? While many astronomy clubs may have a scope to lend out, there are also many libraries which have telescopes for their guests to use. Here are a couple of links.

The following link will bring up an active map (see screen shot below) of the USA showing the libraries which have telescopes to lend out: https://cornerstonesofscience.org/library-telescope-program/



The below link will show a list of known participating library locations for the state of Maine. https://www.librarytelescope.org/locations/usa/maine

| Skylights |
|-----------|
|-----------|

| Astronomical Society of No | orthern New England |
|--|---|
| P.O. Box 1338 Kennebunk, ME 04043-133 | 38 |
| Centrebulik, MIE 04045-155 | 50 |
| 2024 Membership Registr | ration Form |
| Print, fill out and mail to a | ddress above) or Use PayPal via asnne.astronomy@gmail.com |
| Name(s for family): | |
| Address: | |
| City/State: | Zip code: |
| | |
| | |
| E-mail: | |
| Membership (check one): | |
| ndividual \$50 Famil | ly \$ 60 Student under 21 years of age \$10 Donation |
| Fotal Enclosed | |
| Fell us about yourself: | |
| . Experience level: Beginn | ner Some Experience Advanced |
| 2. Do you own any equipme | ent? (Y/N) And if so, what types? |
| B. Do you have any special | interests in Astronomy? |
| | |
| . What do you hope to gain | n by joining ASNNE? |
| 5. How could ASNNE best | help you pursue your interest in Astronomy? |
| | |
| general public for which we | ion is public education. We hold many star parties for schools and the e need volunteers for a variety of tasks, from operating telescopes to g cars. Would you be interested in helping? |
| nembers as a way for mem | mbers-only section of its web site for names, addresses and interests of bers to contact each other. Your information will not be used for any other information to that portion of our web site? |
| Yes No | |
| | |
| | |
| | |